An official website of the United States government <u>Here's how you know</u>



This site is being upgraded. It's an early, in-progress version of an improved ESF Transparency

Portal.

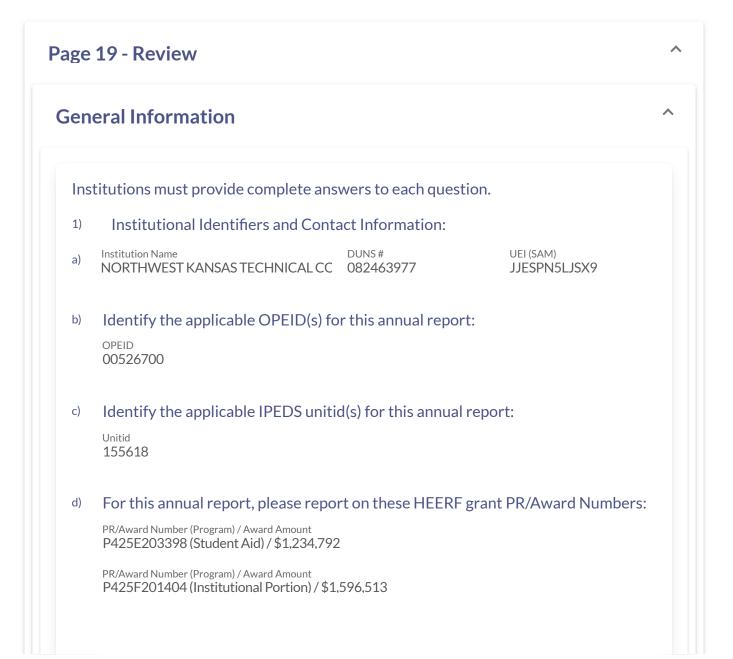


U.S. DEPARTMENT OF EDUCATION Education Stabilization Fund

ESF / ESF Reporting / HEER - 082463977 - Year Four - Page 19 - Review

HEER Recipient Reporting Data Collection -Year Four

Submitted: Henry, Brenna - 6/19/2024, 10:23:20 AM



Submitted

No

e Plan) / \$101.589

PR/Award Number (Program) / Award Amount P425M200167 (Strengthening Institutions Program) / \$128,086

PR/Award Number (Program) / Award Amount

2) Did 552220284 (Supplemental Support in, der A & III funds available prior to the end of the reporting period, making this your final annual report?

If your institution did not expend all available HEERF grant funds by the end of the reporting period, and will not have any HEERF expenditures to report after the current reporting period (including, for example, because funds have expired), please respond "YES" indicating that this will be your final annual report.

Websites

~

- 3) Reporting on institution websites:
 - a) HEERF quarterly reporting webpage URL:

Quarterly Reporting URL https://www.nwktc.edu/cares-act-emergency-grant

b) Student and Institutional Portion Reporting: Provide all active website URLs posted by your campus, or by the institution on behalf of your campus(es), as required by the public posting requirement from the May 13, 2021 notice in

the Federal Register² for the student and institutional portion including any

active URLs that provide archived information.³ Student and Institutional Portion URL https://www.nwktc.edu/cares-act-emergency-grant

²See https://www.federalregister.gov/d/2021-10196

³Include active landing/portal page(s) for quarterly reporting webpage(s). In addition, report any active quarterly reporting webpage(s) not referenced or linked from landing or portal pages including those that were published prior to quarterly reporting guidance

(https://www2.ed.gov/about/offices/list/ope/heerfquarterlyreport2022.pdf)

How Aid Helped

~

4) How has HEERF helped your institution and your students?

a) HEERF enabled my institution to continue offering planned programs (i.e., programs of study listed in our course catalog) that were at risk of discontinuation due to pandemic-related factors

Strongly disagree Disag	ee Neutral Ag	ree Strongly agree	N/A	Unable to Determine
-------------------------	---------------	--------------------	-----	---------------------

b) HEERF enabled my institution to keep student net prices similar to prepandemic levels

Strongly disagree Disagree Neutral Agree Strongly agree	N/A	Unable to Determine
---	-----	---------------------

Net price refers to costs covered by students and their families and is calculated by adding tuition, fees, books, supplies, and living costs and subtracting grant and/or scholarship aid (e.g., Pell grants, school-based grants, merit scholarships)

c) HEERF enabled my institution to keep students enrolled by providing them with electronic devices and Internet access

Strongly disagree	Disagree	Neutral	Agree	Strongly agree	N/A	Unable to Determine
-------------------	----------	---------	-------	----------------	-----	---------------------

d) HEERF enabled my institution to keep students enrolled who were at risk of dropping out due to pandemic-related factors by providing direct financial support to students

Strongly disagree	Disagree	Neutral	Agree	Strongly agree	N/A	Unable to Determine
-------------------	----------	---------	-------	----------------	-----	---------------------

e) HEERF enabled my institution to keep faculty, staff, employees, and contractors at full salary levels who were at risk of unemployment due to pandemic-related factors

Strongly disagree Disagree Neutr	al Agree Strongly agree	N/A	Unable to Determine
----------------------------------	-------------------------	-----	---------------------

f) HEERF enabled my institution to purchase COVID tests, health screening, and the healthcare needed to help students and faculty

Strongly disagree	Disagree	Neutral	Agree	Strongly agree	N/A	Unable to Determine

Aid Determination

~

- 5) How did your institution determine which students received emergency financial aid grants to students and how much each student would receive? Please indicate if any of the following strategies were used at least once during the reporting period
- a) Did you ask students to apply for funds?

Yes	No

- b) Did you use any institutional administrative data (pre-existing data that did not come from a HEERF-specific application form) in determining the amount of funds awarded to students?
- Yes No

i) Which of these student factors did you prioritize in the grant determination process?

Yes

Yes

Yes

Yes

No

No

No

No

- Enrollment intensity (i.e., fulltime/part-time status, number of credits the student is taking, etc.)
- 2) Location (i.e., branch campus)
- 3) Pell Grant eligibility
- 4) FAFSA data elements
- 5) On-campus/distance education status
- 6) On-campus/off-campus living arrangements
- 7) Academic level
- Yes No Yes No Yes No
- c) Did your institution use a specific methodology to calculate award amounts that is captured in a
- Yes No

Other

8)

	Upload PDF/MS Word Include screenshots o	f relevant w	vebsites			
	The grantee has uploaded					
		ize 7.1 KB	6/13/2	оаіпеа)24, 9:42:44	ΔΜ	
)	Distribution How did your institution students?	on distribut	e the eme	rgency fina	ncial aid gr	ants to
a)	Checks		Yes	No		
b)	Electronic funds transf deposit	er /Direct	Yes	No		
c)	Debit cards		Yes	No		
d)	Payment apps		Yes	No		
e)	Other		Yes	No		
			_			
		dance				

emergency financial aid grants upon disbursement?

Emergency Grants - Counts, Student, and Institution Funds

8) What percentage of students received emergency grants and how much did students receive in emergency grants by fund type and student type? Note: Institutions must provide complete answers to each question.

a) Complete the following table:

When IPEDS definitions apply (categories labeled with "(IPEDS categories)" in the form), use the same category for each student that is used to report to IPEDS. For the second and third annual HEERF reports (reporting on calendar years 2021 and 2022 in early 2022 and early 2023 respectively), if a student is not reported to IPEDS, for example because they are not enrolled for credit in courses that could lead to an award, then report that student under "Students not categorized in IPEDS." In the fourth, and fifth annual HEERF reports "Students not categorized in IPEDS" will no longer be an option in the form and institutions will need to track all of their students (regardless of if they would be included in IPEDS enrollment counts) and categorize them using the IPEDS classification methodology

Emergency Financial Aid Grants Awarded to Students: Report only disbursements related to Emergency Financial Aid Grants including using those grants to satisfy outstanding accounts. Any disbursements unrelated to Emergency Financial Aid Grants should not be included in the reported expenditures

Number of Students How many students were enrolled? (unduplicated count for the reporting period)

Number of Undergraduate₆ full-time₈ Pell grant recipients₉

178

Number of Undergraduate₆ full-time₈ Non-Pell grant recipients₁₀

133

Number of Undergraduate₆ part-time Pell grant recipients

2

Number of Undergraduate₆ part-time Non-Pell grant recipients

2

Number of Graduate full-time recipients

0	
Number of Grade	uate part-time recipients
0	
Number of Othe	r ₇ recipients
0	
Total number of S	Students
315	
How many stu	RF Student Recipients – Emergency Grants to Students (unduplicated) dents received HEERF emergency financial aid grants? across all HEERF sections)
Number of Unde	ergraduate ₆ full-time ₈ Pell grant recipients ₉
0	
Number of Unde	ergraduate ₆ full-time ₈ Non-Pell grant recipients ₁₀
0	
Number of Unde	ergraduate ₆ part-time Pell grant recipients
0	
Number of Unde	ergraduate ₆ part-time Non-Pell grant recipients
0	
Number of Grade	uate full-time recipients
0	
Number of Grad	uate part-time recipients
0	
Number of Othe	r ₇ recipients

0	
Total nun	nber of Students
0	
	(a)(1) Student Aid Portion Amount Disbursed was the amount disbursed directly to students as Emergency Financial / s?
Amount	disbursed to Undergraduate ₆ full-time ₈ Pell grant recipients ₉
\$0.00	
Amount	disbursed to Undergraduate $_6$ full-time $_8$ Non-Pell grant recipients $_{10}$
\$0.00	
Amount	disbursed to Undergraduate ₆ part-time Pell grant recipients
\$0.00	
Amount	disbursed to ₆ part-time Non-Pell grant recipients
\$0.00	
Amount	disbursed to Graduate full-time recipients
\$0.00	
Amount	disbursed to Graduate part-time recipients
\$0.00	
Amount	disbursed to Other ₇ recipients
\$0.00	
Total amo	ount disbursed to Students
\$0.00	

HEERF (a)(1) Student Aid Portion Amount Disbursed

What was the amount of Emergency Financial Aid Grants applied to satisfy student's outstanding account balance upon receiving affirmative written consent from students to do so?

If funds were not used for this purpose, report \$0. Include only amounts that benefited students who directly received Emergency Financial Aid Grants.

Amount disbursed to Undergraduate₆ full-time₈ Pell grant recipients₉

\$0.00

Amount disbursed to Undergraduate₆ full-time₈ Non-Pell grant recipients₁₀

\$0.00

Amount disbursed to Undergraduate₆ part-time Pell grant recipients

\$0.00

Amount disbursed to Undergraduate₆ part-time Non-Pell grant recipients

\$0.00

Amount disbursed to Graduate full-time recipients

\$0.00

Amount disbursed to Graduate part-time recipients

\$0.00

Amount disbursed to Other₇ recipients

\$0.00

Total amount disbursed to Students

\$0.00

HEERF (a)(1) Institutional Portion Amount Disbursed What was the amount disbursed directly to students as Emergency Financial Aid Grants?

Amount disbursed to Undergraduate₆ full-time₈ Pell grant recipients₉

\$0.00

Amount disbursed to Undergraduate $_6$ full-time $_8$ Non-Pell grant recipients $_{10}$

\$0.00

Amount disbursed to Undergraduate₆ part-time Pell grant recipients

\$0.00

Amount disbursed to Undergraduate₆ part-time Non-Pell grant recipients

\$0.00

Amount disbursed to Graduate full-time recipients

\$0.00

Amount disbursed to Graduate part-time recipients

\$0.00

Amount disbursed to Other7 recipients

\$0.00

Total amount disbursed to Students

\$0.00

HEERF (a)(1) Institutional Portion Amount Disbursed

What was the amount of Emergency Financial Aid Grants applied to satisfy student's outstanding account balances upon receiving affirmative written consent from students to do so? If funds were not used for this purpose, report \$0. Include only amounts that benefited students who directly received Emergency Financial Aid Grants.

If funds were used to discharge account balances as lost revenue using institutional funds without affirmative written consent, do not report here, report in 9b as unpaid student accounts receivable or other student account debts.

Amount disbursed to Undergraduate₆ full-time₈ Pell grant recipients₉

\$0.00

Amount disbursed to Undergraduate₆ full-time₈ Non-Pell grant recipients₁₀

\$0.00

Amount disbursed to Undergraduate₆ part-time Pell grant recipients

\$0.00

Amount disbursed to Undergraduate₆ part-time Non-Pell grant recipients

\$0.00

Amount disbursed to Graduate full-time recipients

\$0.00

Amount disbursed to Graduate part-time recipients

\$0.00

Amount disbursed to Other7 recipients

\$0.00

Total amount disbursed to Students

\$0.00

⁶For students in both undergraduate and graduate categories, classify as a graduate student.

⁷Students that are not considered undergraduate or graduate students, for example, non-credit students.

⁸For students who had multiple enrollment intensities, classify as full-time.

⁹Designate the student as a Pell grant recipient if the student was a Pell grant recipient at any time within the applicable reporting period.

¹⁰Includes non-FAFSA filers.

Emergency Grants - (a)(2), (a)(3), and (a)(4) Funds

https://covid-relief-data.ed.gov/collection/form/heer/2023/082463977/review

~

8) What percentage of students received emergency grants and how much did students receive in emergency grants by fund type and student type? Note: Institutions must provide complete answers to each question.

a) Complete the following table:

When IPEDS definitions apply (categories labeled with "(IPEDS categories)" in the form), use the same category for each student that is used to report to IPEDS. For the second and third annual HEERF reports (reporting on calendar years 2021 and 2022 in early 2022 and early 2023 respectively), if a student is not reported to IPEDS, for example because they are not enrolled for credit in courses that could lead to an award, then report that student under "Students not categorized in IPEDS." In the fourth, and fifth annual HEERF reports "Students not categorized in IPEDS" will no longer be an option in the form and institutions will need to track all of their students (regardless of if they would be included in IPEDS enrollment counts) and categorize them using the IPEDS classification methodology

Emergency Financial Aid Grants Awarded to Students: Report only disbursements related to Emergency Financial Aid Grants including using those grants to satisfy outstanding accounts. Any disbursements unrelated to Emergency Financial Aid Grants should not be included in the reported expenditures

HEERF (a)(2) Amount Disbursed (HBCUs, TCCUs, MSIs, and SIP)

What was the amount disbursed directly to students as Emergency Financial Aid Grants?

If funds were not used for this purpose, report \$0.

Amount disbursed to Undergraduate₆ full-time₈ Pell grant recipients₉

\$0.00

Amount disbursed to Undergraduate₆ full-time₈ Non-Pell grant recipients₁₀

\$0.00

Amount disbursed to Undergraduate₆ part-time Pell grant recipients

\$0.00

Amount disbursed to Undergraduate₆ part-time Non-Pell grant recipients

\$0.00

Amount disbursed to Graduate full-time recipients

\$0.00

Amount disbursed to Graduate part-time recipients

\$0.00

Amount disbursed to Other7 recipients

\$0.00

Total amount disbursed to Students

\$0.00

HEERF (a)(2) Amount Disbursed (HBCUs, TCCUs, MSIs, and SIP)

What was the amount of Emergency Financial Aid Grants applied to satisfy student's outstanding account balances upon receiving affirmative written consent from students to do so? If funds were not used for this purpose, report \$0. Include only amounts that benefited students who directly received Emergency Financial Aid Grants.

If funds were used to discharge account balances as lost revenue using institutional funds without affirmative written consent, do not report here, report in 9b as unpaid student accounts receivable or other student account debts.

Amount disbursed to Undergraduate₆ full-time₈ Pell grant recipients₉

\$0.00

Amount disbursed to $Undergraduate_6$ full-time₈ Non-Pell grant recipients₁₀

\$0.00

Amount disbursed to Undergraduate₆ part-time Pell grant recipients

\$0.00

Amount disbursed to Undergraduate₆ part-time Non-Pell grant recipients

\$0.00

Amount disbursed to Graduate full-time recipients

\$0.00

Amount disbursed to Graduate part-time recipients

\$0.00

Amount disbursed to Other₇ recipients

\$0.00 Total amour	nt disbursed to Students
iotal amoul	
\$0.00	
	3) Amount Disbursed (FIPSE,SAIHE, & SSARP) ¹³
	s the amount disbursed directly to students as Emergency Financial Aid
Grants?	ere not used for this purpose, report \$0.
Amount disl	pursed to Undergraduate ₆ full-time ₈ Pell grant recipients ₉
\$ 0.00	
Amount disl	pursed to Undergraduate ₆ full-time ₈ Non-Pell grant recipients ₁₀
\$ 0.00	
Amount disl	oursed to Undergraduate ₆ part-time Pell grant recipients
\$ 0.00	
0.00	
Amount disl	oursed to Undergraduate ₆ part-time Non-Pell grant recipients
\$ 0.00	
Amount disl	oursed to Graduate full-time recipients
\$ 0.00	
Amount disl	oursed to Graduate part-time recipients
\$ 0.00	
- 0.00	
Amount disl	oursed to Other ₇ recipients
\$ 0.00	
Total amour	it disbursed to Students
\$0.00	
,	

HEERF (a)(3) Amount Disbursed (FIPSE,SAIHE, & SSARP)¹³

What was the amount of Emergency Financial Aid Grants applied to satisfy student's outstanding account balances upon receiving affirmative written consent from students to do so?

If funds were not used for this purpose, report \$0. Include only amounts that benefited students who directly received Emergency Financial Aid Grants. If funds were used to discharge account balances as lost revenue using institutional funds without affirmative written consent, do not report here, report in 9b as unpaid student accounts receivable or other student account debts.

Amount disbursed to Undergraduate₆ full-time₈ Pell grant recipients₉

\$0.00

Amount disbursed to Undergraduate₆ full-time₈ Non-Pell grant recipients₁₀

\$0.00

Amount disbursed to Undergraduate₆ part-time Pell grant recipients

\$0.00

Amount disbursed to Undergraduate₆ part-time Non-Pell grant recipients

\$0.00

Amount disbursed to Graduate full-time recipients

\$0.00

Amount disbursed to Graduate part-time recipients

\$0.00

Amount disbursed to Other7 recipients

\$0.00

Total amount disbursed Students

\$0.00

⁶For students in both undergraduate and graduate categories, classify as a graduate student.

⁷Students that are not considered undergraduate or graduate students, for example, non-credit students.

⁸For students who had multiple enrollment intensities, classify as full-time.

⁹Designate the student as a Pell grant recipient if the student was a Pell grant recipient at any time within the applicable reporting period.

¹⁰Includes non-FAFSA filers.

¹³Do NOT include funds from the Institutional Resilience and Expanded Postsecondary Opportunity (IREPO) funds as part of this annual performance report.

Emergency Grants - Min/Max, Calculated Totals, and Averages

Emergency Grants - Title IV

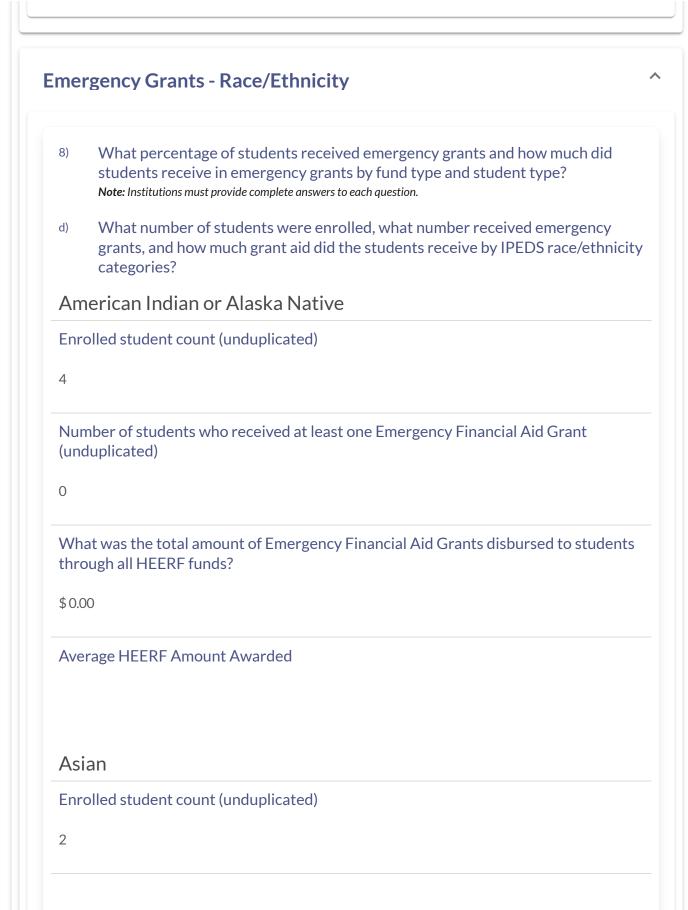
8) What percentage of students received emergency grants and how much did students receive in emergency grants by fund type and student type? Note: Institutions must provide complete answers to each question.

b) Among the students enrolled in your institution, how many were NOT Title IV eligible throughout their enrollment during the reporting period? Enrolled Students Not Eligible 0

Based on the Department's Final Regulations issued on May 14, 2021 (86 FR 26608, available at https://www.federalregister.gov/d/2021-10190), students are not required to be eligible for Title IV student financial aid in order to receive HEERF emergency financial aid grants. Title IV eligibility for this question is based on the number of students for whom the institution has received an Institutional Student Information Record (ISIR) plus the number of students who completed any alternative form developed by the institution. In reporting these data, students should be classified as Title IV eligible if they were determined to be Title IV eligible at any point during the reporting period.

- i) The percentage of students enrolled in your institution who were NOT Title IV eligible throughout their enrollment during the reporting period is Percentage of Enrolled Students Not Eligible 0.00%
- c) Among students who received emergency financial aid grants, how many were NOT Title IV eligible throughout their enrollment during the reporting period? Students Not Eligible Who Received Grants
 0

 The percentage of students who received emergency financial aid grants who were not Title IV eligible throughout their enrollment during the reporting period is Percentage of Students Not Eligible Who Received Grants 0.00% ~



Number of students who received at least one Emergency Financial Aid Grant (unduplicated)

0

What was the total amount of Emergency Financial Aid Grants disbursed to students through all HEERF funds?

\$0.00

Average HEERF Amount Awarded

Black or African American

Enrolled student count (unduplicated)

36

Number of students who received at least one Emergency Financial Aid Grant (unduplicated)

0

What was the total amount of Emergency Financial Aid Grants disbursed to students through all HEERF funds?

\$0.00

Average HEERF Amount Awarded

Hispanic/Latino

Enrolled student count (unduplicated)

82

Number of students who received at least one Emergency Financial Aid Grant (unduplicated)

0

What was the total amount of Emergency Financial Aid Grants disbursed to students through all HEERF funds?

\$0.00

Average HEERF Amount Awarded

Native Hawaiian or Other Pacific Islander

Enrolled student count (unduplicated)

2

Number of students who received at least one Emergency Financial Aid Grant (unduplicated)

0

What was the total amount of Emergency Financial Aid Grants disbursed to students through all HEERF funds?

\$0.00

Average HEERF Amount Awarded

White

Enrolled student count (unduplicated)

167

Number of students who received at least one Emergency Financial Aid Grant (unduplicated)

0

What was the total amount of Emergency Financial Aid Grants disbursed to students through all HEERF funds?

\$0.00

Average HEERF Amount Awarded

Two or more races

Enrolled student count (unduplicated)

9

Number of students who received at least one Emergency Financial Aid Grant (unduplicated)

0

What was the total amount of Emergency Financial Aid Grants disbursed to students through all HEERF funds?

\$0.00

Average HEERF Amount Awarded

Race/ethnicity unknown

Enrolled student count (unduplicated)

0

Number of students who received at least one Emergency Financial Aid Grant (unduplicated)

0

What was the total amount of Emergency Financial Aid Grants disbursed to students through all HEERF funds?

\$0.00

Average HEERF Amount Awarded

Nonresident alien

Enrolled student count (unduplicated)

13

Number of students who received at least one Emergency Financial Aid Grant (unduplicated)

0

What was the total amount of Emergency Financial Aid Grants disbursed to students through all HEERF funds?

\$0.00

Average HEERF Amount Awarded

Students not categorized in IPEDS

Enrolled student count (unduplicated)

0

Number of students who received at least one Emergency Financial Aid Grant (unduplicated)

0

What was the total amount of Emergency Financial Aid Grants disbursed to students through all HEERF funds?

\$0.00

	rgency Grants – Gender and Age
8)	What percentage of students received emergency grants and how much did students receive in emergency grants by fund type and student type? Note: Institutions must provide complete answers to each question.
e)	What number of students were enrolled, what number received emergency grants, and how much grant aid did the students receive by IPEDS gender categories?
Με	en
Enr	olled student count (unduplicated)
244	
	nber of students who received at least one Emergency Financial Aid Grant duplicated)
0	
Wh	at was the total amount of grants disbursed to students through all HEERF funds?
\$ 0.0	0

Number of students who received at least one Emergency Financial Aid Grant (unduplicated)

0

What was the total amount of grants disbursed to students through all HEERF funds?

\$0.00

Average HEERF Amount Awarded

Students not categorized in IPEDS

Enrolled student count (unduplicated)

0

Number of students who received at least one Emergency Financial Aid Grant (unduplicated)

0

What was the total amount of grants disbursed to students through all HEERF funds?

\$0.00

Average HEERF Amount Awarded

f) What number of students were enrolled, what number received emergency grants and how much grant aid did the students receive by IPEDS age categories?

Institutions should follow IPEDS Fall enrollment guidelines (https://nces.ed.gov/ipeds/use-the-data/surveycomponents/8/fall-enrollment) for when to capture a student's age. For example, institutions operating on a traditional academic year calendar (semester, trimester, quarter, or 4-1-4) report Fall enrollment as of the institution's official fall reporting date or October 15. Institutions operating on a calendar that differs by program or that enrolls students on a continuous basis (referred to as program reporters) report Fall enrollment as students enrolled any time during the period August 1 and October 31.

Ages 25 and older

Enrolled student count (unduplicated)

22

Number of students who received at least one Emergency Financial Aid Grant (unduplicated)

0

What was the total amount of grants disbursed to students through all HEERF funds?

\$0.00

Average HEERF Amount Awarded

Ages 24 and younger

Enrolled student count (unduplicated)

293

Number of students who received at least one Emergency Financial Aid Grant (unduplicated)

0

What was the total amount of grants disbursed to students through all HEERF funds?

\$0.00

Average HEERF Amount Awarded

Age not available in administrative records (e.g., IPEDS, FAFSA, etc.)

Enrolled student count (unduplicated)

Number of students who received at least one Emergency Financial Aid C	Grant
(unduplicated)	

0

0

What was the total amount of grants disbursed to students through all HEERF funds?

\$0.00

Average HEERF Amount Awarded

Institutional Expenditures

~

Provide the total amour period on each of the fo	nt of HEERF funds expend llowing categories:	ded during the reportin
Providing additional Em	ergency Financial Aid Gr	ants to students.
Amount in (a)(1) institutional do \$0.00	Amount in (a)(2) dollars, if applic \$0.00	Amount in (a)(3) dollars, if applic \$0.00
Explanatory Notes		
	cial Aid Grants to cover s sts such as debt forgiven Amount in (a)(2) dollars, if applic	-

Amount in (a)(1) institutional c \$ 0.00	do Amount in (a)(2) dollars, if appli \$ 0.00	c Amount in (a)(3) dollars, if app \$ 0.00
Explanatory Notes		
		/
-	f providing additional tech ptops or tablets, or coverii	
Amount in (a)(1) institutional c \$ 0.00	do Amount in (a)(2) dollars, if appli \$ 0.00	c Amount in (a)(3) dollars, if app \$ 0.00
Explanatory Notes		
Providing or subsidi	izing the costs of high-spe to an online environment	
Providing or subsidi	to an online environment	ed internet to students c
Providing or subsidi faculty to transition	do Amount in (a)(2) dollars, if appli	ed internet to students o
Providing or subsidi faculty to transition Amount in (a)(1) institutional o \$ 0.00 Explanatory Notes	do Amount in (a)(2) dollars, if appli	ed internet to students o
Providing or subsidi faculty to transition Amount in (a)(1) institutional of \$ 0.00 Explanatory Notes N/A Subsidizing off-cam decisions to limit ho costs to reduce hous housing for student	to an online environment do Amount in (a)(2) dollars, if appli \$0.00 pus housing costs due to o busing to one student per r sing density; paying for ho s who need to be isolated; eed to leave campus early o	ed internet to students of Amount in (a)(3) dollars, if app \$ 0.00 dormitory closures or room; subsidizing housin otels or other off-campus paying travel expenses
Providing or subsidi faculty to transition Amount in (a)(1) institutional of \$ 0.00 Explanatory Notes N/A Subsidizing off-cam decisions to limit ho costs to reduce hous housing for student for students who ne	to an online environment do Amount in (a)(2) dollars, if appli \$ 0.00 pus housing costs due to o busing to one student per r sing density; paying for ho s who need to be isolated; eed to leave campus early o is interruptions.	ed internet to students of Amount in (a)(3) dollars, if app \$ 0.00 dormitory closures or room; subsidizing housin otels or other off-campus paying travel expenses due to coronavirus

Subsidizing food service to reduce density in eating facilities, to provide pre-packaged meals, or to add hours to food service operations to

acco	mmod	late sc	bcial	distan	cing.
acco	minou	all sc	Ciai	uistan	icing.

Amount in (a)(1) institutional do	Amount in (a)(2) dollars, if applic	Amount in (a)(3)
\$ 0.00	\$ 0.00	\$0.00
φ0.00	ψ0.00	φ0.00

dollars, if applic...

Explanatory Notes	
N/A	

//

/,

/,

Costs related to operating additional class sections to enable social distancing, such as those for hiring more instructors and increasing campus hours of operations.

Amount in (a)(1) institutional do	Amount in (a)(2) dollars, if applic	Amount in (a)(3) dollars, if applic
\$ 0.00	\$ 0.00	\$ 0.00

Explanatory Notes N/A

Construction, Renovation, and Real Property Projects.

The Consolidated Appropriations Act, 2022 (P.L. 117-103), signed into law by President Biden on March 15, 2022, expanded the allowable uses of funds for IHEs that received funds under the HEERF (a)(2) programs (ALN 84.425J; T84.425K; 84.425L; 84.425M). Specifically, IHEs that received HEERF (a)(2) grant funds now may expend them on the acquisition of real property, renovations, or construction related to preventing, preparing for, and responding to the coronavirus. Before commencing any renovations, construction, or real property projects supported by HEERF (a)(2) grant funds, grantees must receive approval for the project from the Department. Include in explanatory notes, title(s) of construction, renovation, and real property projects.

Amount in (a)(2) dollars, if applicable \$0.00

Explanatory Notes N/A

Purchasing, leasing, or renting additional instructional equipment and supplies (such as laboratory equipment or computers) to reduce the number of students sharing equipment or supplies during a single class period and to provide time for disinfection between uses.

Amount in (a)(1) institutional do... Amount in (a)(2) dollars, if applic... Amount in (a)(3) dollars, if applic... \$0.00 \$0.00 \$0.00

/,

/,

//

Explanatory Notes	
N/A	

Purchasing faculty and staff training in online instruction; or paying	
additional funds to staff who are providing training in addition to their	
regular job responsibilities.	

Amount in (a)(1) institutional do	Amount in (a)(2) dollars, if applic	Amount in (a)(3) dollars, if applic
\$ 0.00	\$ 0.00	\$ 0.00

Explanatory Notes

Purchasing, leasing, or renting additional equipment or software to enable distance learning, or upgrading campus wi-fi access or extending open networks to parking lots or public spaces, etc.

Amount in (a)(1) institutional do 0.00	Amount in (a)(2) dollars, if applic \$ 0.00	Amount in (a)(3) dollars, if applic \$ 0.00
Evolution / Notos		

Explanatory Note:	S
N/A	

Implementing evidence-base	d practices to monitor and suppress
coronavirus in accordance wi	ith public health guidelines.

Include campus safety and operations activities here. To the extent that campus safety and operations were not evidence-based, describe those activities in the explanatory notes field.

Amount in (a)(1) institutional do	Amount in (a)(2) dollars, if applic	Amount in (a)(3) dollars, if applic
\$ 0.00	\$ 0.00	\$ 0.00

Explanatory Notes	S		
N/A			

Conducting direct outreach to financial aid applicants about the opportunity to receive a financial aid adjustment due to the recent unemployment of a family member or independent student, or other circumstances, described in section 479A of the Higher Education Act of 1965.

Amount in (a)(1) institutional do...Amount in (a)(2) dollars, if applic...Amount in (a)(3) dollars, if applic...\$ 0.00\$ 0.00\$ 0.00

			//
Replacing lost rever Please see the Department's regarding what may be app	s HEERF Lost Revenue F	AQs (March 19, 2	
Amount in (a)(1) institutional \$ 0.00	do Amount in (a)(2) \$ 0.00	dollars, if applic	Amount in (a)(3) dollars, if applie \$ 50,794.00
Explanatory Notes Student Debt Forgiv	eness		
			//
Other Uses of (a)(1) Amount in (a)(1) institutional \$ 0.00		rtion funds.	
Explanatory Notes			
			//
Other uses of (a)(2)	or (a)(3) funds, if	f applicable.	
	Amount in (a)(2) \$ 0.00	dollars, if applic	Amount in (a)(3) dollars, if applie \$ 0.00
Explanatory Notes			
			/
Annual Institutiona	l Expenditures fo	or each Progi	am
Amount in (a)(1) institutional \$0.00	do Amount in (a)(2) \$0.00	dollars, if applic	Amount in (a)(3) dollars, if applic \$50,794.00
Total of Institutiona	al Annual Expend	litures	
Amount in all institutional dol	lars		

Enrollment - Academic

10) Provide the unduplicated count of students who were enrolled at least once as a degree/certificate seeking student within the reporting period and their enrollment status at the end reporting period. The three statuses (completed, withdrawn, and still enrolled) need to add up to the total number of students enrolled.

Enrollment status for all degree/certificate-seeking studen...

a) Complete the following table for the applicable reporting period

Academic level
UNDERGRADUATE STUDENTS

For students in both undergraduate and graduate categories, classify as a graduate student

Number of degree/certificate seeking students

Degree/Cert Seeking Students 315

Number of degree/cert. seeking students who completed a program at your institution

Students Completed 153

Number of degree/cert. seeking students who did not complete but were still enrolled at your institution

Students Did Not Complete 115

Number of degree/cert. seeking students who did not complete and withdrew from your institution

Students Withdrew 47

Academic level GRADUATE STUDENTS

For students in both undergraduate and graduate categories, classify as a graduate student

Number of degree/certificate seeking students

Λ

Number of degree/cert. seeking students who completed a program at your institution

Students Completed 0

Number of degree/cert. seeking students who did not complete but were still enrolled at your institution

Students Did Not Complete 0

Number of degree/cert. seeking students who did not complete and withdrew from your institution

Students Withdrew 0

Pell grant status (undergraduates only) PELL GRANT RECIPIENTS

Designate the student as a Pell grant recipient if the student was a Pell grant recipient at any time within the applicable reporting paried

within the applicable reporting period

Number of degree/certificate seeking students

Degree/Cert Seeking Students 180

Number of degree/cert. seeking students who completed a program at your institution

Students Completed 78

Number of degree/cert. seeking students who did not complete but were still enrolled at your institution

Students Did Not Complete 69

Number of degree/cert. seeking students who did not complete and withdrew from your institution

Students Withdrew 33

Pell grant status (undergraduates only)

NON-PELL GRANT RECIPIENTS

Designate the student as a Pell grant recipient if the student was a Pell grant recipient at any time within the applicable reporting period

Number of degree/certificate seeking students

Degree/Cert Seeking Students 135

Number of degree/cert. seeking students who completed a program at your institution

Students Completed 75

Number of degree/cert. seeking students who did not complete but were still enrolled at your institution

Students Did Not Complete 46

Number of degree/cert. seeking students who did not complete and withdrew from your institution

Students Withdrew 14

Enrollment intensity

PART-TIME

For students who had multiple enrollment intensities, classify as full-time

Number of degree/certificate seeking students

```
Degree/Cert Seeking Students 4
```

Number of degree/certificate seeking students who completed a program at your institution

Students Completed 3

Number of degree/certificate seeking students who did not complete but were still enrolled at your institution (i.e., last enrollment record at the end of the reporting period is not a withdraw record)

 $\begin{array}{c} \text{Students Did Not Complete} \\ 0 \end{array}$

r	ast enrollment record at the end of the reporting period is a withdraw ecord)
5t 1	udents Withdrew
	Enrollment intensity
	FULL-TIME For students who had multiple enrollment intensities, classify as full-time
Ν	lumber of degree/certificate seeking students
	egree/Cert Seeking Students 11
	lumber of degree/certificate seeking students who completed a rogram at your institution
	tudents Completed 50
V	lumber of degree/certificate seeking students who did not complete bu vere still enrolled at your institution (i.e., last enrollment record at the nd of the reporting period is not a withdraw record)
	tudents Did Not Complete 15
a Ia	Number of degree/certificate seeking students who did not complete nd withdrew from your institution (i.e., no completion record and the ast enrollment record at the end of the reporting period is a withdraw ecord)
St 4	tudents Withdrew 6
_	

10)	Provide the unduplicated count of students who were enrolled at least once as a degree/certificate seeking student within the reporting period and their enrollment status at the end reporting period. The three statuses (completed, withdrawn, and still enrolled) need to add up to the total number of students enrolled.
C	urrent reporting year ^
	a) Complete the following table for the applicable reporting period Race/ethnicity (IPEDS categories) AMERICAN INDIAN OR ALASKA NATIVE
	Degree/Cert Seeking Students 4
	Students Completed 3
	Students Did Not Complete 1
	Students Withdrew 0
	Race/ethnicity (IPEDS categories) ASIAN
	Degree/Cert Seeking Students 2
	Students Completed O
	Students Did Not Complete 2
	Students Withdrew O
	Race/ethnicity (IPEDS categories) BLACK OR AFRICAN AMERICAN

Degree/Cert Seeking Students 36 Students Completed

18

Students Did Not Complete **7**

Students Withdrew 11

Race/ethnicity (IPEDS categories) HISPANIC/LATINO

Degree/Cert Seeking Students 82

Students Completed 34

Students Did Not Complete 34

Students Withdrew 14

Race/ethnicity (IPEDS categories) NATIVE HAWAIIAN OR OTHER PACIFIC ISLANDER

Degree/Cert Seeking Students 2

Students Completed 1

Students Did Not Complete 1

 $\begin{array}{c} \text{Students Withdrew} \\ 0 \end{array}$

Race/ethnicity (IPEDS categories) WHITE

Degree/Cert Seeking Students 167

Students Completed 87

Students Did Not Complete 59

Students Withdrew 21

Race/ethnicity (IPEDS categories) TWO OR MORE RACES

Degree/Cert Seeking Students 9

Students Completed 5

Students Did Not Complete 3

Students Withdrew 1

Race/ethnicity (IPEDS categories) RACE/ETHNICITY UNKNOWN

Degree/Cert Seeking Students 0

Students Completed 0

 $\begin{array}{c} \text{Students Did Not Complete} \\ 0 \end{array}$

Students Withdrew $\mathbf{0}$

Race/ethnicity (IPEDS categories) NONRESIDENT ALIEN

6/19/2

3 AM	ESF - ESF Reporting - HEER - 082463977 - Year Four - Page 19 - Review Degree/Cert Seeking Students 13	
	Students Completed 5	
	Students Did Not Complete 8	
	Students Withdrew 0	
Enrc 10)	Provide the unduplicated count of students who were enrolled at least once degree/certificate seeking student within the reporting period and their enrollment status at the end reporting period. The three statuses (complete withdrawn, and still enrolled) need to add up to the total number of student enrolled.	ed,
10)	Provide the unduplicated count of students who were enrolled at least once degree/certificate seeking student within the reporting period and their enrollment status at the end reporting period. The three statuses (complete withdrawn, and still enrolled) need to add up to the total number of student	ed,
10)	Provide the unduplicated count of students who were enrolled at least once degree/certificate seeking student within the reporting period and their enrollment status at the end reporting period. The three statuses (complete withdrawn, and still enrolled) need to add up to the total number of student enrolled.	ed,
10)	Provide the unduplicated count of students who were enrolled at least once degree/certificate seeking student within the reporting period and their enrollment status at the end reporting period. The three statuses (complete withdrawn, and still enrolled) need to add up to the total number of student enrolled.	ed,

Number of degree/certificate seeking students who completed a program at your institution

Students Completed 40

Number of degree/certificate seeking students who did not complete but were still enrolled at your institution (i.e., last enrollment record at the

end of the reporting period is not a withdraw record) Students Did Not Complete 16

Number of degree/certificate seeking students who did not complete and withdrew from your institution (i.e., no completion record and the last enrollment record at the end of the reporting period is a withdraw record)

Students Withdrew 15

Gender (IPEDS categories) MEN

Number of degree/certificate seeking students

Degree/Cert Seeking Students 244

Number of degree/certificate seeking students who completed a program at your institution

Students Completed 113

Number of degree/certificate seeking students who did not complete but were still enrolled at your institution (i.e., last enrollment record at the end of the reporting period is not a withdraw record)

Students Did Not Complete 99

Number of degree/certificate seeking students who did not complete and withdrew from your institution (i.e., no completion record and the last enrollment record at the end of the reporting period is a withdraw record)

 $\begin{array}{c} \text{Students Withdrew} \\ \textbf{32} \end{array}$

Age (IPEDS categories) AGES 25 AND OLDER

Number of degree/certificate seeking students

Degree/Cert Seeking Students 22

Number of degree/certificate seeking students who completed a program at your institution

Students Completed 11

Number of degree/certificate seeking students who did not complete but were still enrolled at your institution (i.e., last enrollment record at the end of the reporting period is not a withdraw record)

Students Did Not Complete 6

Number of degree/certificate seeking students who did not complete and withdrew from your institution (i.e., no completion record and the last enrollment record at the end of the reporting period is a withdraw record)

Students Withdrew 5

Age (IPEDS categories) AGES 24 AND YOUNGER

Number of degree/certificate seeking students

Degree/Cert Seeking Students 293

Number of degree/certificate seeking students who completed a program at your institution

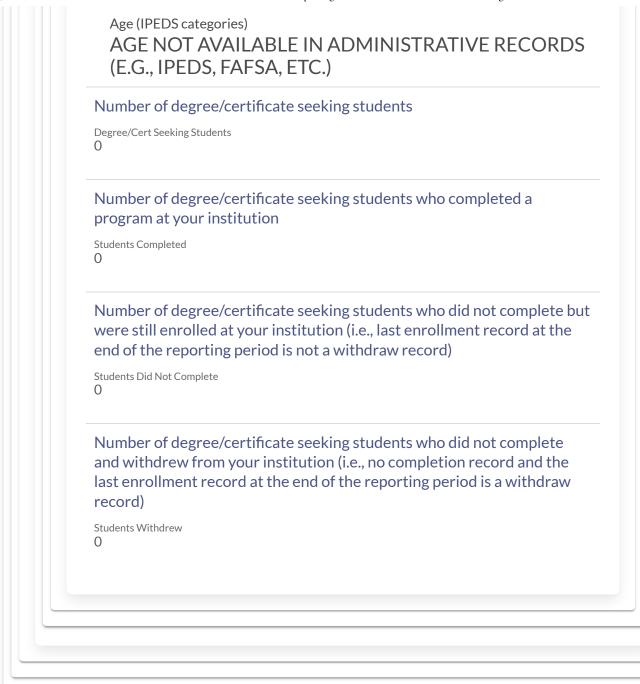
Students Completed 142

Number of degree/certificate seeking students who did not complete but were still enrolled at your institution (i.e., last enrollment record at the end of the reporting period is not a withdraw record)

Students Did Not Complete 109

Number of degree/certificate seeking students who did not complete and withdrew from your institution (i.e., no completion record and the last enrollment record at the end of the reporting period is a withdraw record)

 $\begin{array}{c} \text{Students Withdrew} \\ 42 \end{array}$



FTE Positions

~

Provide the number of full-time equivalent (FTE) positions as of the listed reporting dates by IPEDS categories. (The number of FTE positions includes all staff regardless of whether the position is funded by Federal, State, local, or other funds—including instructional and non-instructional staff and contractors —and equals the sum of the number of full-time positions plus the full-time equivalent of the number of part-time positions).

Instructional Staff

An occupational category that is comprised of staff who are either: 1) Primarily Instruction or 2) Instruction combined with research and/or public service. The intent of the Instructional Staff category is to include all individuals whose primary

occupation includes instruction at the institution.

Full-time equivalent (FTE) positions as of November 1, 2023

45

Non-Instructional Staff

Full-time equivalent (FTE) positions as of November 1, 2023

47

Accreditor Approval

^

¹²⁾ Did your institution receive approval from your primary accreditor to offer distance education after the start of the national emergency?

Yes

Yes

No

No

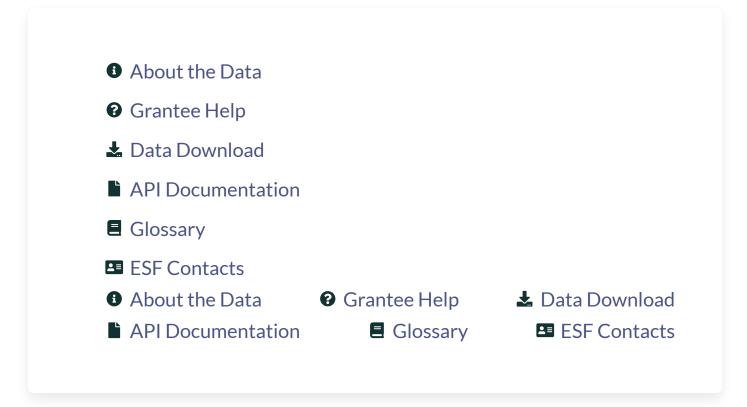
- a) Did your institution receive temporary approval from your primary accreditor to offer distance education?
- b) Did your institution receive permanent approval from your primary accreditor to offer distance education?
- c) Provide the name of your institution's primary accreditor that provided temporary and/or permanent approval

Higher Learning Commission - Online delivery approved prior to COVID.

 d) Are you accredited by an agency that does not have distance education within its scope of recognition and therefore relied on COVID-19 flexibilities to offer distance education?

Yes	No

Site Resources





www.covid-relief-data.ed.gov An official website of the Department of Education

Website Policies

Looking for U.S. government information and services? **Visit USA.gov** Looking for U.S. government information and services?**Visit USA.gov**

U.S. Department of Education

U.S. Department of Education



